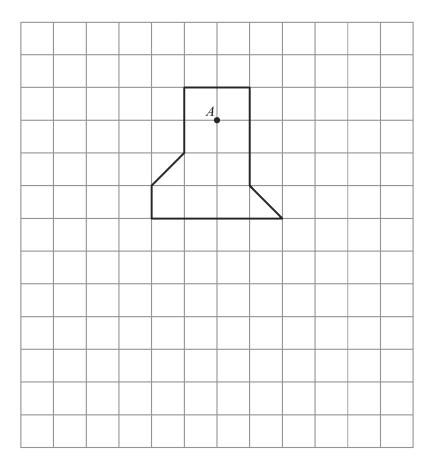
Walking Talking -	<b>Transformations</b>
-------------------	------------------------

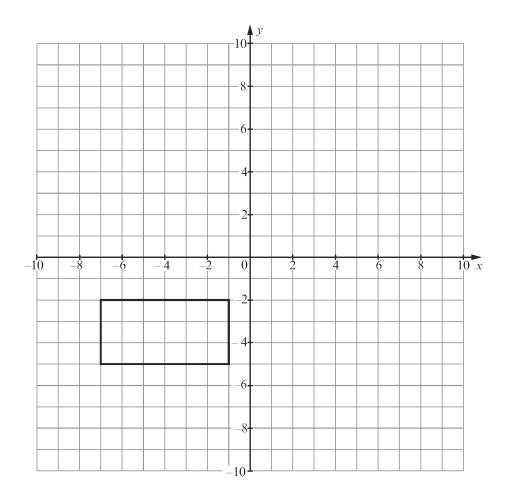
1.

(a) Enlarge the shape shown on the grid by a scale factor of 2 using A as the centre for the enlargement.

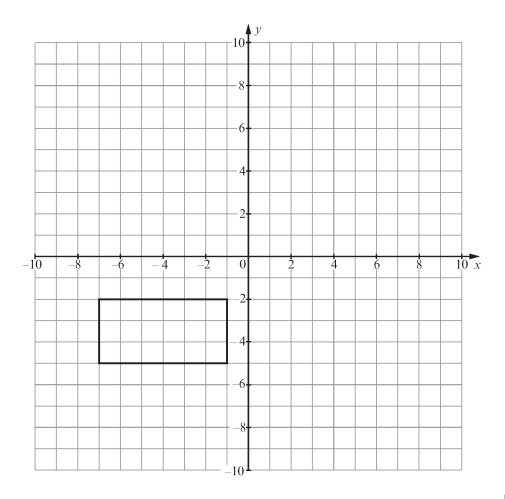


[3]

(b) Reflect the rectangle in the line y = 2.

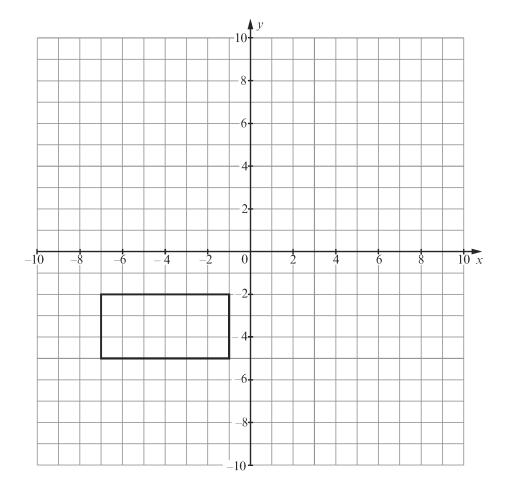


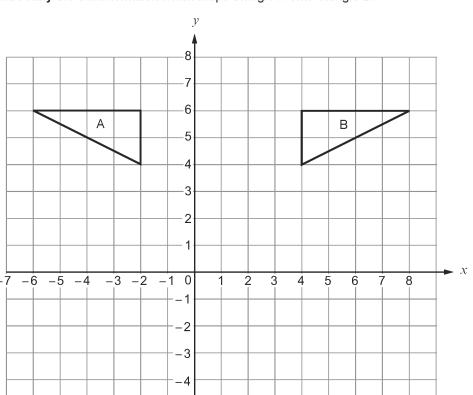
(c) Translate the rectangle shown below by  $\begin{pmatrix} 4 \\ -2 \end{pmatrix}$ .



[1]

(d) Rotate the rectangle shown on the grid below through 90° clockwise about the origin.

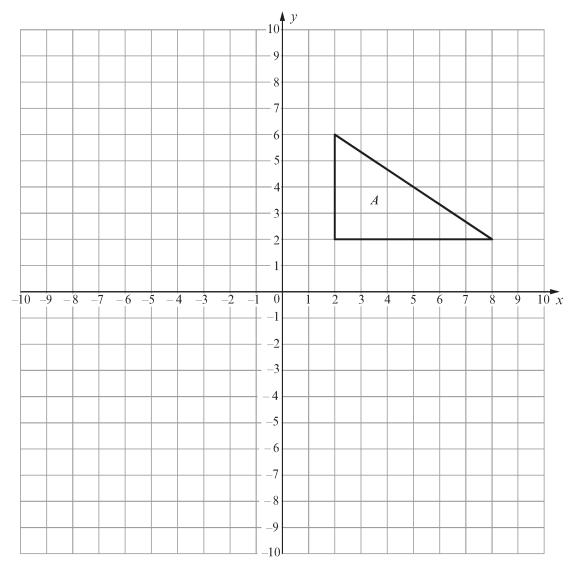




 	 			• • • • • • • • • • • • • • • • • • • •	 					 			 	 						 	
 	 	• • • • • • • •	• • • • • • • •	• • • • • • • •	 • • • • • • •	• • • • • • •	• • • • • •	• • • • • • •	• • • • • •	 • • • • • •	• • • • • • •	• • • • • •	 • • • • • •	 *****	• • • • • •	• • • • • • •	• • • • • •	• • • • • • •	******	 • • • • • • •	*****

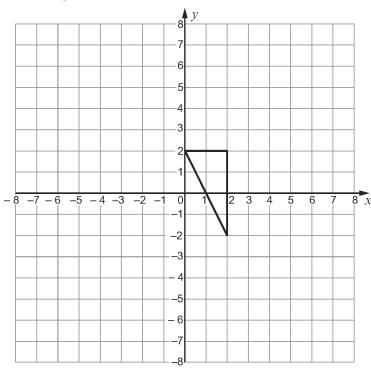
-5 -6

Reflect triangle A in the x-axis and label your answer B. Then rotate your triangle B by  $90^{\circ}$  clockwise about the origin. Label your final answer C.

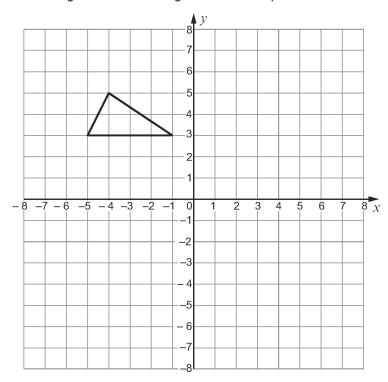


[4]

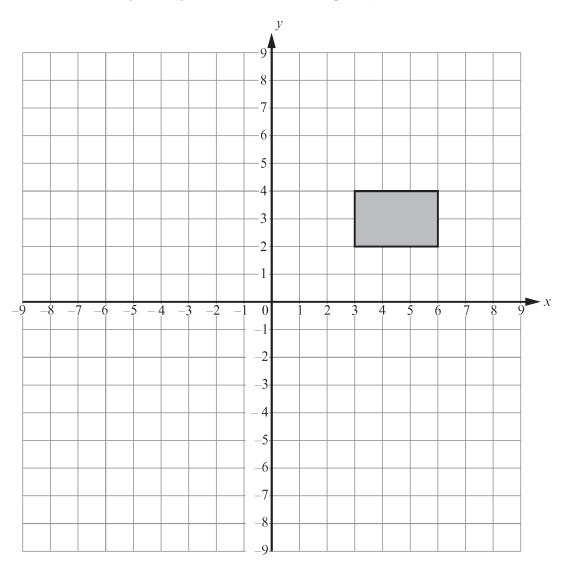
(a) Reflect the triangle in the line x = -2.

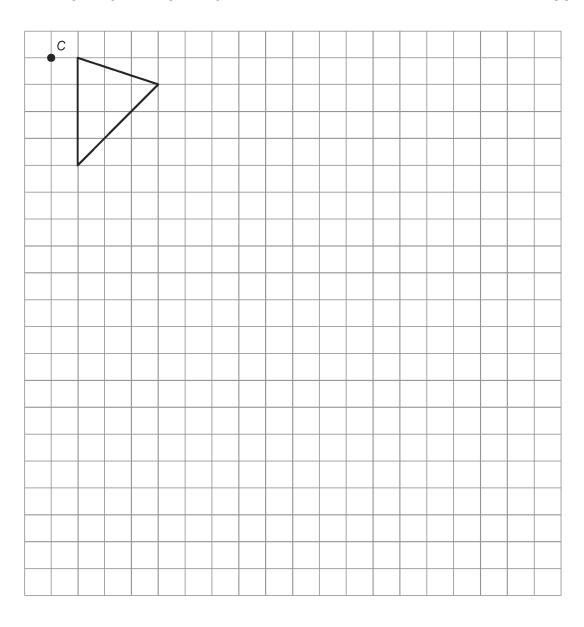


(b) Rotate the triangle clockwise through 90° about the point with coordinates (0, 2). [2]



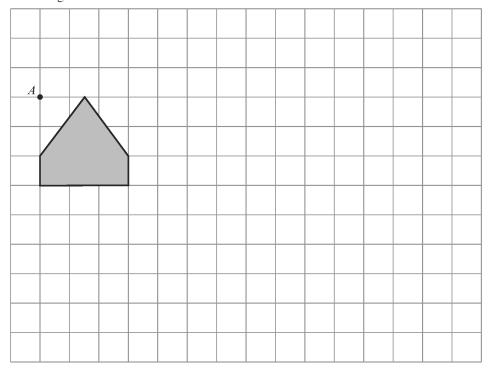
Rotate the rectangle through 90° clockwise about the point (1, 4).





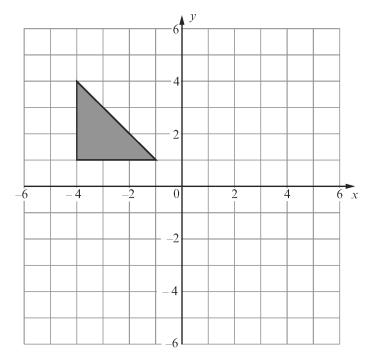
7.

(a) Enlarge the shape shown on the grid by a scale factor of 2 using A as the centre of the enlargement.

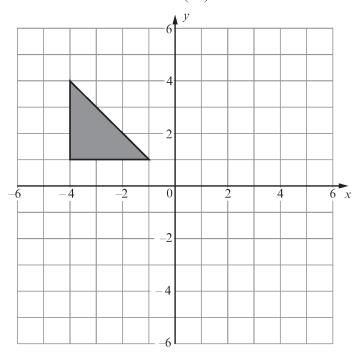


[3]

(b) Reflect the triangle in the line y = x.

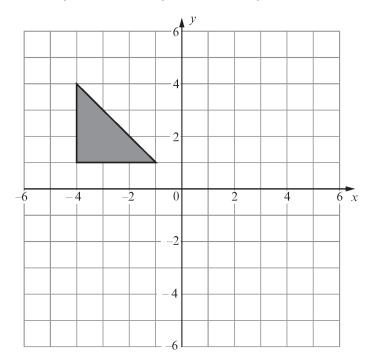


(c) Translate the triangle shown below by  $\begin{pmatrix} 5 \\ -3 \end{pmatrix}$ .



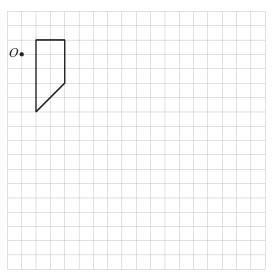
[1]

(d) Rotate the triangle shown on the grid below through 90° anticlockwise about (2, 1).



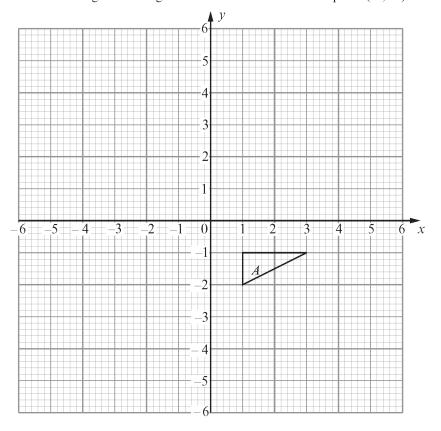
8.

(a) On the grid below, draw an enlargement of the trapezium using a scale factor of 2 and centre O.



[3]

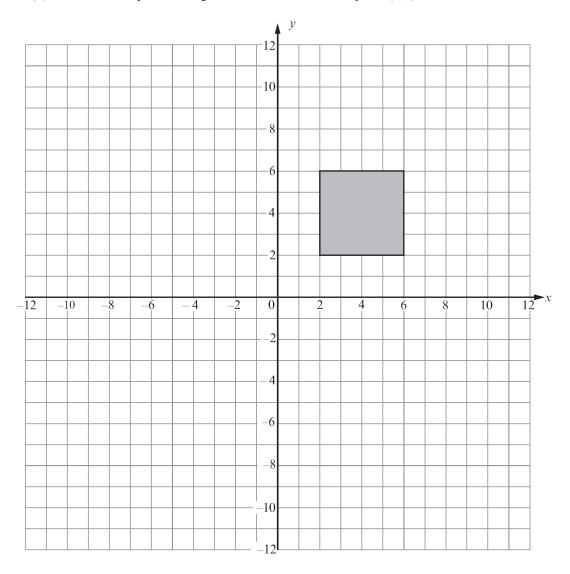
(b) Rotate the triangle A through 90° anticlockwise about the point (-1, -2).



[2]

9.

(a) Rotate the square through  $90^{\circ}$  clockwise about the point (2, 1).



(b) Enlarge the square shown on the grid below by a scale factor of  $-\frac{1}{2}$  using (0, 0) as the centre of enlargement.

